# **INTERNAL AUDIT REPORT**

2019

# GAP ANALYSIS – SCDOT INFORMATION TECHNOLOGY PERFORMANCE MANAGEMENT CONTROLS



Photo by ijeab



INTERNAL AUDIT SERVICES

September 19, 2019

# 1 EXECUTIVE SUMMARY

# GAP ANALYSIS - INFORMATION TECHNOLOGY PERFORMANCE MANAGEMENT CONTROLS

### **OBJECTIVE:**

To facilitate with SCDOT Management the development of:

- A gap assessment of current conditions as compared with DIS-200 controls.
- A listing of prioritized gaps using a risk-based approach.
- Remediation actions for priority gaps meeting a defined threshold.

#### **BACKGROUND:**

- State agencies are required to implement a set of 342 mandatory security controls commonly referred to as "DIS-200".
- SCDOT has had a system of information security controls in place and has been incorporating the DIS-200 requirements since its release.
- Until DIS-200 controls are fully implemented, SCDOT will be exposed to unacceptable risks in maintaining data confidentiality, integrity, and availability.
- There are 342 DIS-200 controls which are categorized by 13 control families. We will perform the gap analysis and issue a report for each control family.
- This report, which concludes the gap analysis for all 13 control families, focuses on the <u>IT Performance Management</u> control family which has 16 controls.
- Of the 16 controls, 3 have priority gaps identified for remediation. These 3 controls are in a current low implementation state and represent unacceptable risk exposure to SCDOT.

#### **RESULTS:**

 Observations, recommendations, and management action plans have been developed and discussed with SCDOT Executive Leaders. This information is not included in this report due to the confidential nature of information security and is closed to public release by SC Code of Laws Section 30-4-20 (c).

# CONTENTS

			<u>Page</u>
1	Execu	tive Summary	1
2	Forew	ord	3
3	Interna	al Auditor's Report	4
4	Engagement Overview		
	4.1	Background	5
	4.2	Objective	5
	4.3	Scope	5
	4.4	Approach	5
	4.5	Control Families	6
	4.6	Overall Engagement Progress	8
5	Gap Analysis Results		
	5.1	IT Performance Management Controls	9
	5.2	Priority Gap Observations and Recommendations	10
	5.3	Development of Management Action Plans	10
	5.4	Reporting of Confidential Information	11

# 2 FOREWORD

### **AUTHORIZATION**

The South Carolina Office of the State Auditor established the Internal Audit Services division (IAS) pursuant to SC Code Section 57-1-360 as revised by Act 275 of the 2016 legislative session. IAS is an independent, objective assurance and consulting function designed to add value and improve the operations of the South Carolina Department of Transportation (SCDOT). IAS helps SCDOT to achieve its objectives by bringing a systematic, disciplined approach to evaluating the effectiveness of risk management, internal control, and governance processes and by advising on best practices.

### STATEMENT OF INDEPENDENCE

To ensure independence, IAS reports administratively and functionally to the State Auditor while working collaboratively with SCDOT leadership in developing an audit plan that appropriately aligns with SCDOT's mission and business objectives and reflects business risks and other priorities.

### REPORT DISTRIBUTION

This report is intended for the information and use of the SCDOT Commission, SCDOT leadership, the Chairman of the Senate Transportation Committee, the Chairman of the Senate Finance Committee, the Chairman of the House of Representatives Education and Public Works Committee, and the Chairman of the House of Representatives Ways and Means Committee. However, this report is a matter of public record and its distribution is not limited.

### **ACKNOWLEDGEMENT**

We wish to thank members of management and staff in the Information Technology Services Division for their cooperation in assessing risks and developing actions to improve internal controls and enhance operating performance.

### **LEAD AUDITOR**

Todd Wilkins, CEH, ECIH, CISA, CRISC, CISM, CPM Senior Manager Specializing in Information Technology

#### REVIEWER

Wayne Sams, CPA
Director of Internal Audit Services



# 3 INTERNAL AUDITOR'S REPORT

September 19, 2019

Ms. Christy A. Hall, Secretary of Transportation and Members of the Commission South Carolina Department of Transportation Columbia, South Carolina

We have completed a gap analysis of the South Carolina Department of Transportation's (SCDOT's) Information Technology Performance Management Controls promulgated by the State of South Carolina SCDIS-200 Security and Privacy Standards (DIS-200). Information Technology Performance Management is one of thirteen control families within DIS-200. We have issued separate reports upon completion of fieldwork for each control family and this is the concluding report.

The objective of this assessment was to contribute to the improvement of risk management by evaluating SCDOT's exposure to risks and the controls designed by Management to manage those risks. Our analysis included the following aspects:

- Facilitating Management's assessment of gaps in the Agency's implementation of DIS-200.
- Facilitating Management's prioritization of gaps using a risk-based approach.
- Collaborating with Management on the development of priority gap remediation actions.

The results of our analysis are included in the *Gap Analysis Results* section beginning on page

We planned and performed the engagement with due professional care in order to obtain sufficient, appropriate evidence to provide a reasonable basis for our observations and recommendations. Our observations, recommendations, and management's action plans were discussed with management but are not included in this report pursuant to South Carolina Code of Laws Section 30-4-20 (c) which requires information security plans to be closed to the public.

Ğeorge L. Kennedy, III, CPA

George & Kennedy, III

State Auditor

# **4 ENGAGEMENT OVERVIEW**

### 4.1 BACKGROUND

The South Carolina Department of Administration (Admin) created the Division of Information Security (DIS) in response to the South Carolina Department of Revenue's 2012 data breach. Subsequently, the State enacted legislation to help regulate State agencies' security posture. DIS promulgated a set of 342 mandatory security controls in its SCDIS-200 Security and Privacy Standards commonly referred to as "DIS-200". SCDOT has had a system of information security controls in place and has been incorporating the DIS-200 requirements since its release. In 2016, the Agency provided to Admin a plan of action for implementing DIS-200. The Agency continues to implement the full set of DIS-200. Until DIS-200 controls are fully implemented, SCDOT will be exposed to significant risks in maintaining data confidentiality, integrity, and availability.

### 4.2 OBJECTIVE

Our engagement objective is to facilitate with Management the development of:

- A gap assessment of current conditions as compared with DIS-200 controls.
- A listing of prioritized gaps using a risk-based approach.
- Remediation actions for priority gaps meeting a defined threshold.

### 4.3 SCOPE

There are 342 DIS-200 controls which are categorized by 13 control families. We will perform the gap analysis and issue a report for each control family.

## **4.4 APPROACH**

Ranking the 13 Control Families: We collaborated with Information Technology Services (IT) to rank the order of control families by which we would perform the gap analysis. We used two scoring factors: levels of importance and levels of urgency. For any score ties, we used a third factor – IT staff availability for the gap assessment since this would enable faster completion.

**Ranking Controls within a Family:** For each control family, collaborative review conferences were scheduled with IT staff to determine the significance of risks managed by each control and the stage of control implementation. The following scales were used:

### Risk Exposure Range

Extreme
High
Medium-High
Medium
Medium-Low
Low
Minimal

### Stage of Implementation

Fully
Nearly
Partially
Planning
Non-Existent
Compensating*

<sup>\*</sup>Compensating means the Agency implemented a different control with a similar control objective due to lower complexity or cost. Compensating controls were not identified as gaps for the purpose of our analysis.

**Gap Threshold for Mitigation:** The volume and nature of DIS-200 controls make implementation time-consuming and resource-intensive. While it is the Agency's intent to address all gaps over time, this engagement is designed to drive resources to gaps that could have the greatest risk impact to the Agency. Accordingly, gaps that meet both of the following threshold criteria using the above scales were addressed in this engagement:

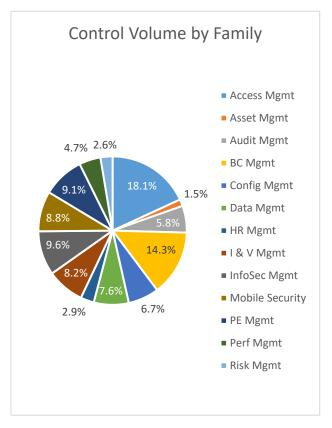
- 1. Risk scores of Medium-High, High, or Extreme, and
- 2. Implementation level of Compensating, Nonexistent, Planning or Partially

### 4.5 CONTROL FAMILIES

The 342 DIS-200 controls are grouped into thirteen families listed below in ranked order of urgency and importance:

- 1. <u>Access Management</u> Includes activities for limiting and/or preventing unauthorized access by providing authorized means to grant and permit legitimate and approved access to Agency resources. Control count: 62.
- Incident and Vulnerability Management Includes activities for identifying, monitoring, resolving, and preventing disruptive events within the scope of technology services. Control count: 28.
- **3.** <u>Information Security Management/Administration</u> Includes the roles, responsibilities, functions, policies, and procedures to support the security program. Control count: 33.
- **4.** <u>Data Management</u> Includes activities for identifying and safeguarding data in accordance with its value and sensitivity categorization. Control count: 26.
- 5. <u>Physical & Environmental Security Management</u> Includes activities for establishing a safe and secure location and atmosphere for technical and data assets such as securing perimeters and uninterrupted power supply (UPS). Control count: 31.

- **6.** <u>Risk Management</u> Includes activities for identifying, documenting, and responding to potentially adverse or beneficial happenings. Control count: 9.
- Asset Management Includes activities for identifying, documenting, and reconciling inventories of IT assets such as data, documentation, services, software, and hardware. Control count: 5.
- 8. <u>Configuration Management</u> Includes activities for establishing a well-defined security baseline and progressing the IT environment from one secure baseline to the next. Control count: 23.
- Business Continuity Management Includes activities for planning and testing for permanency should an adverse event occur which disrupts IT services. Control count: 49.
- 10. <u>Human Resource Management</u> Includes activities for recruiting and retaining skilled security minded professionals. Control count: 10.
- 11. <u>Mobile Security Management</u> Includes activities for defining and establishing a secured mobile environment such as procedures for handling lost or stolen devices. Control count: 30.



- **12.** <u>Audit (Log) and Compliance Management</u> Includes activities for documenting and reviewing events which occur within an information system. Control count: 20.
- **13.** <u>Performance Management</u> Includes activities for baselining performance and improving performance based on selected metrics; also addresses managing third-party risk. Control count: 16.

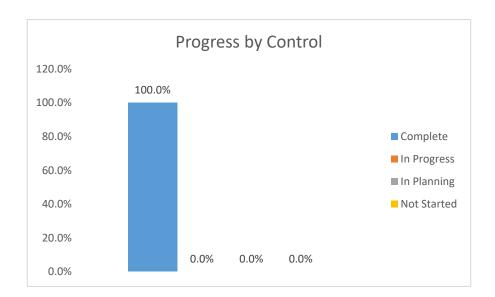
## 4.6 OVERALL ENGAGEMENT PROGRESS

Overall Engagement Progress through September 19, 2019 (date assessment was completed for this control family):



- Complete 100%
- In Progress 0%
- In Planning 0%
- Not started 0%

The control families have a wide control count range thus a more precise way to view project completeness is by control count. After evaluating the current control family, we have analyzed 100% of all DIS-200 controls.

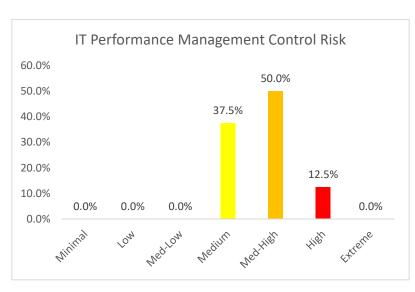


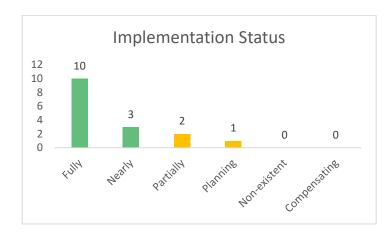
# **5 GAP ANALYSIS RESULTS**

### **5.1 IT PERFORMANCE MANAGEMENT CONTROLS**

**Control Family Purpose:** To baseline performance and improve performance through the establishment and monitoring of key metrics.

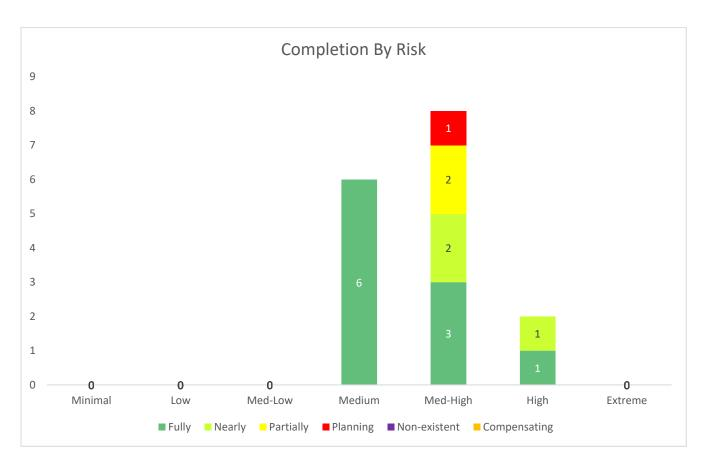
Inherent Risk Assessment: The chart to the right illustrates that about 60% of the inherent risk for these 16 controls falls in mediumhigh and high. It should be noted that inherent risk doesn't take into consideration the implementation of a control — only the risk that is present for operating in the current environment. Although this control family only accounts for less than 5% of the controls, this family is essential to establish the security program.





Implementation Status Assessment: As shown in the graph to the left, SCDOT has made some progress implementing the 16 Information Security Management controls. 81.3% of the controls are either fully or nearly implemented. Nearly 19% of the controls are partially implemented or are being planned.

**Inherent Risk and Implementation Status Combined:** The following graph shows the control risk by columns. Each column is banded by a color to show the implementation status within the band. The number is the control count for the level of completeness for each risk level column.



One control was identified in the planning (red) stage and two controls were identified as partially implemented (yellow); all three of these were assessed with substantial risk scores (Med-High column) thus meeting the threshold for priority gap remediation. Comparing the controls completeness score in relation to risk revels, we concluded that IT has invested its resources (time, budget, etc.) on implementing controls with the highest impact by risk.

## 5.2 PRIORITY GAP OBSERVATIONS AND RECOMMENDATIONS

We collaborated with IT Services and Security Management on the development of observations and recommendations for remediating each priority gap. Those observations and recommendations were discussed with SCDOT Executive Leaders.

## **5.3 DEVELOPMENT OF MANAGEMENT ACTION PLANS**

We facilitated Management's development of action plans for each observation to improve control design with practical, cost-effective solutions. These improvements, if effectively implemented, are expected to reduce the overall risk exposure to an acceptable level (i.e. within the Agency's risk appetite).

We will follow up with Management on the implementation of the proposed actions on an ongoing basis and provide SCDOT leadership with periodic reports on the status of management action plans and whether those actions are effectively and timely implemented to reduce risk exposure to an acceptable level.

### 5.4 REPORTING OF CONFIDENTIAL INFORMATION

Due to the confidential nature of information security, the observations, recommendations, and management action plans are not included in this report. This information is not considered or deemed "public record" in accordance with the SC Freedom of Information Act pursuant to SC Code of Laws Section 30-4-20 (c) which states that information relating to security plans and devices proposed, adopted, installed, or utilized by a public body, other than amounts expended for adoption, implementation, or installation of these plans and devices, is required to be closed to the public and is not considered to be made open to the public under the provisions of this act.